

SILICON TRANSISTOR ARRAY

μ PA1476

NPN SILICON POWER TRANSISTOR ARRAY LOW SPEED SWITCHING USE (DARLINGTON TRANSISTOR) INDUSTRIAL USE

DESCRIPTION

The μ PA1476 is NPN silicon epitaxial Darlington Power Transistor Array that built in 4 circuits designed for driving solenoid, relay, lamp and so on.

FEATURES

- Easy mount by 0.1 inch of terminal interval.
- · High hee for Darlington Transistor.
- Surge Absorber (Zener Diode) built in.

ORDERING INFORMATION

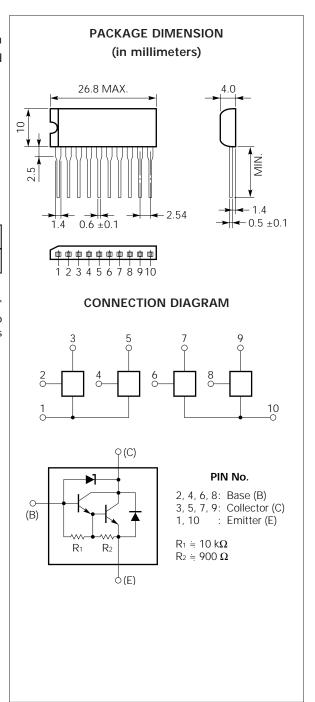
Part Number	Package	Quality Grade		
μPA1476H	10 Pin SIP	Standard		

Please refer to "Quality grade on NEC Semiconductor Devices" (Document number IEI-1209) published by NEC Corporation to know the specification of quality grade on the devices and its recommended applications.

ABSOLUTE MAXIMUM RATINGS (TA = 25 °C)

Collector to Base Voltage	Vсво	100 ±15	V
Collector to Emitter Voltage	V_{CEO}	100 ±15	V
Emitter to Base Voltage	V_{EBO}	8	V
Collector Current (DC)	Ic(DC)	±2	A/unit
Collector Current (pulse)	C(pulse)	±3	A/unit
Base Current (DC)	IB(DC)	0.2	A/unit
Total Power Dissipation	P _{T1} **	3.5	W
Total Power Dissipation	P _{T2} ***	28	W
Junction Temperature	LΤ	150	.C
Storage Temperature	Tstg -	55 to +150) .C

- * PW \leq 300 μ s, Duty Cycle \leq 10 %
- ** 4 Circuits, Ta = 25 °C
- *** 4 Circuits, Tc = 25 °C



The information in this document is subject to change without notice.

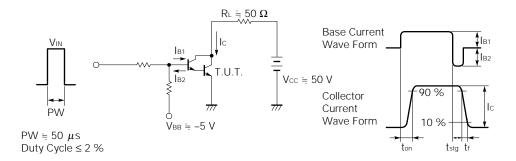


ELECTRICAL CHARACTERISTICS (TA = 25 °C)

CHARACTERISTIC	SYMBOL	MIN.	TYP.	MAX.	UNIT	TEST CONDITIONS
Collector Leakage Current	Ісво			1.0	μΑ	Vcb = 75 V, IE = 0
Emitter Leakage Current	Ієво			1.0	mA	V _{EB} = 5 V, I _C = 0
DC Current Gain	h _{FE1} *	2000		20000	_	Vce = 2 V, Ic = 1 A
DC Current Gain	h _{FE2} *	500			_	Vce = 2 V, Ic = 2 A
Collector Saturation Voltage	VCE(sat) *			1.5	V	Ic = 1 A, I _B = 1 mA
Base Saturation Voltage	V _{BE(sat)} *			2	V	Ic = 1 A, I _B = 1 mA
Turn On Time	ton		1		μs	Ic = 1 A
Storage Time	tstg		1.2		μs	$I_{B1} = -I_{B2} = 2 \text{ mA}$ $V_{CC} = 50 \text{ V, } R_{L} = 50 \Omega$
Fall Time	tf		0.4		μs	See test circuit

^{*} PW \leq 350 μ s, Duty Cycle \leq 2 % / pulsed

SWITCHING TIME TEST CIRCUIT

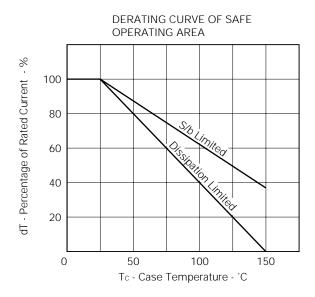


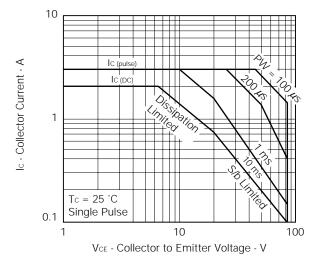
The application circuits and their parameters are for references only and are not intended for use in actual design-in's.

2

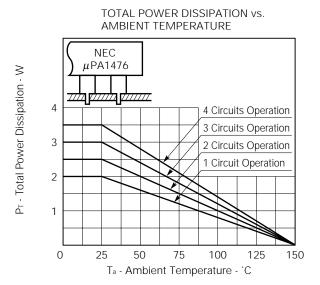


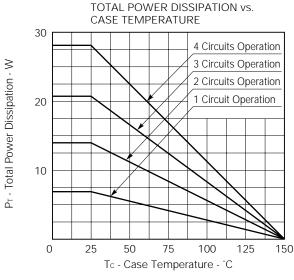
TYPICAL CHARACTERISTICS (TA = 25 °C)

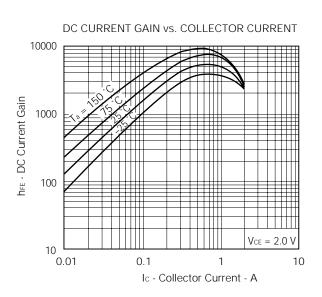


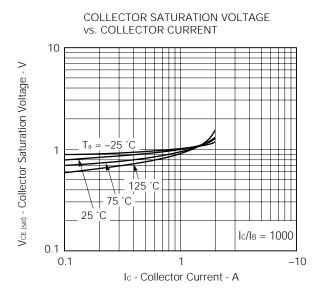


SAFE OPERATING AREA

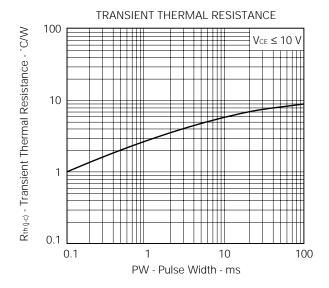


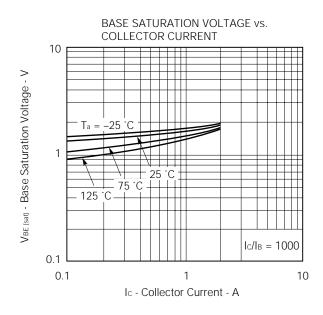


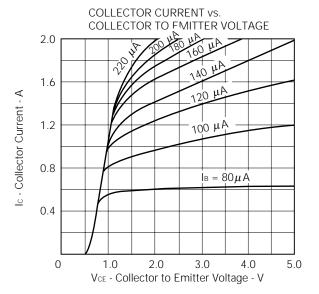


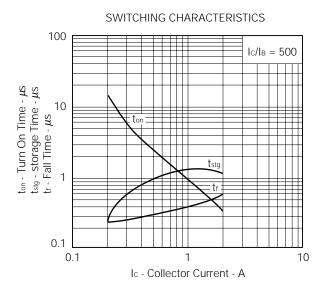














REFERENCE

Document Name	Document No.
NEC semiconductor device reliability/quality control system.	TEI-1202
Quality grade on NEC semiconductor devices.	IEI-1209
Semiconductor device mounting technology manual.	IEI-1207
Semiconductor device package manual.	IEI-1213
Guide to quality assurance for semiconductor devices.	MEI-1202
Semiconductor selection guide.	MF-1134

5

[MEMO]

No part of this document may be copied or reproduced in any form or by any means without the prior written consent of NEC Corporation. NEC Corporation assumes no responsibility for any errors which may appear in this document.

NEC Corporation does not assume any liability for infringement of patents, copyrights or other intellectual property rights of third parties by or arising from use of a device described herein or any other liability arising from use of such device. No license, either express, implied or otherwise, is granted under any patents, copyrights or other intellectual property rights of NEC Corporation or others.

The devices listed in this document are not suitable for use in aerospace equipment, submarine cables, nuclear reactor control systems and life support systems. If customers intend to use NEC devices for above applications or they intend to use "Standard" quality grade NEC devices for applications not intended by NEC, please contact our sales people in advance.

Application examples recommended by NEC Corporation

Standard: Computer, Office equipment, Communication equipment, Test and Measurement equipment, Machine tools, Industrial robots, Audio and Visual equipment, Other consumer products, etc.

Special: Automotive and Transportation equipment, Traffic control systems, Antidisaster systems, Anticrime systems, etc.

M4 92.6